ROLLAN MELTON ELEMENTARY

2023-2024 SCHOOL PERFORMANCE PLAN



Student Success Goal

From August 2023 to June 2024, Melton's student median growth percentile will increase from 56 to 61 in math and 53.5 to 58 in reading with particular emphasis on closing achievement gaps for students in Hispanic, English Learners (EL), and Individualized Educational Plan (IEP) subcategories.

To support students to achieve this goal, we will:

- Students create goals from i-Ready assessment.
- Students will log in and spend 45 minutes per week using i-Ready in reading and math.

Student, Staff, and Family Partnerships Goal

During the 23-24 School Year, Melton Elementary School will effectively communicate with families and engage families in two-way dialogue on an ongoing basis throughout the school year to support student success and foster shared ownership and decision-making for all stakeholders in the Melton school community. School leaders across the school community will work to engage parents in dialogue, attempting to engage 100% of all parents in some level of communication regarding student success with at least 90% being reached.

To support students and families to achieve this goal, we will:

- Make parent phone calls.
- Document parent connections
- Invite families into the school.
- Provide monthly newsletters.
- Get 100% of families on ClassDojo

Resources for Parents and Families

Quick Tips for Parents and Families

Get involved! Contact Jan Comphel, Administrative Assistant, for information about volunteering with our school.

Stay connected! Let the front office know if your phone number, email, or home address has changed.

Know your child's teachers! We are here to support your child's learning journey.

Resource Links

Infinite Campus Parent Portal

See your child's grades, assignments, attendance information and important updates

www.washoeschools.net/ICparent

Family Resource Centers

Basic needs assistance, resource referrals, and help with accessing services like SNAP

www.washoeschools.net/FRC

Care Solace

Free and confidential help to access mental health care providers in your community

www.washoeschools.net/Care

Melton Elementary





OUR WCSD PROMISE

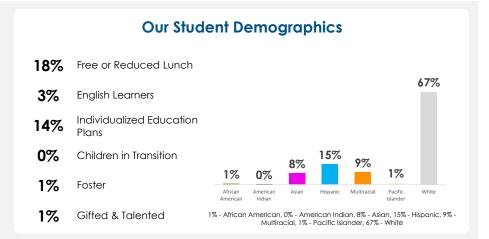
We will know every student by NAME, STRENGTH AND NEED so they graduate prepared for the future they choose and we will deliver on this promise in partnership with our

FAMILIES and COMMUNITY.



Total Enrollment

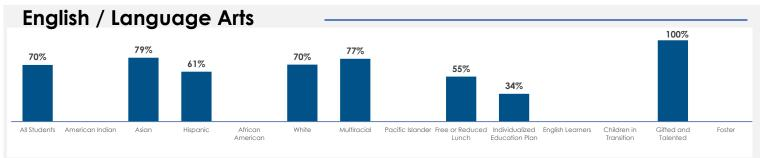
543



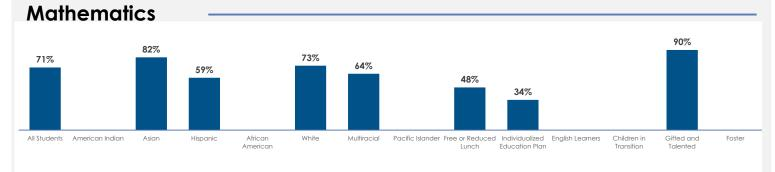


Smarter Balanced Assessment Percent Achieving 'At or Above' Standard





English / Language Arts: Percentage achieving "At or Above" standard (2022-2023): 70% - All Students, * - American Indian, 79% - Asian, 61% - Hispanic, * - African American, 70% - White, 77% - Multiracial, * - Pacific Islander, 55% - Free or Reduced Lunch, 34% - Individualized Education Plan, * - English Learners, * - Children in Transition, 100% - Gifted and Tolented, * - Foster



Mathematics: Percentage achieving "At or Above" standard (2022-2023): 71% - All Students, * - American Indian, 82% - Asian, 59% - Hispanic, * - African American, 73% - White, 64% - Multiracial, * - Pacific Islander, 48% - Free or Reduced Lunch, 34% - Individualized Education Plan, * - English Learners, * - Children in Transition, 90% - Gifted and Talented, * - Foster



47%

Percentage of students achieving 'At or Above' Standard



Percentage of students missing 10% or more of school days Scan to see more data!



^{*} Data are intentionally left blank when the student population that makes up the data point are less than 10 (N < 10).